Daily Summary for Amman Stock Exchange

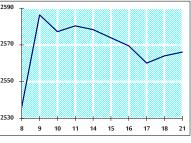
	2021	2022	NET CHANGE	CHANGE (%)	16
Daily	3,360,697	5,001,046	1,640,349	48.81%	14 -
Cumulative (1/8-21/8)	88,378,662	138,024,741	49,646,079	56.17%	12 -
Cumulative (2/1-21/8)	1,341,796,565	1,289,762,668	-52,033,897	-3.88%	. <u>5</u> 10
				I	10 IIIiio
NO. OF SHARES TRADED				an war	6 -
	2021	2022	NET CHANGE	CHANGE (%)	4 -
Daily	2,492,511	3,584,975	1,092,464	43.83%	2
Cumulative (1/8-21/8)	66,977,034	73,372,752	6,395,718	9.55%	8
Cumulative (2/1-21/8)	1,056,833,332	751,288,258	-305,545,074	-28.91%	VA
NO. OF TRANSACTIONS	2021	2022	NET	CHANGE	SERVI
	2021	2022	CHANGE	(%)	46.4
Daily	2,047	2,727	680	33.22%	
Cumulative (1/8-21/8)	40,516	56,054	15,538	38.35%	
Cumulative (2/1-21/8)	522,292	509,646	-12,646	-2.42%	
SOME FINANCIAL RATIOS FOR	R THE ASE (21/8/2022	2)			
SECTOR	P/E	P/BV	DIVIDEND YIELD (%)	TURNOVER (%)	
FINANCIAL	14.318	0.866	4.795	0.051	GENERAL FRI
SERVICES	19.349	1.471	3.935	0.091	2590
INDUSTRY	12.641	2.888	3.967	0.042	
OVERALL	13.777	1.304	4.414	0.058	
				u	2570 -
STOCK PRICE INDEX WEIGHTE					
	THURSDAY 18/08/2022	THURSDAY 21/08/2022	% CHAN DAY BEFORE	YTD	2550
GENERAL	2564.1	2566.1	0.08%	21.12%	
FINANCIAL	2678.3	2679.4	0.04%	2.88%	
SERVICES	1840.3	1841.9	0.08%	38.75%	2530
INDUSTRY	5713.4	5721.8	0.15%	56.08%	8 9
					ASE20
STOCK PRICE INDEX WEIGHTE	D BY FREE FLOAT M	ARKET CAPITALIZA	TION ASE20 (2014=1	1000)	1395
	1374.5	1376.9	0.17%	20 4 CO/	
		107 015	0.17 /0	28.16%	
Fotal Datum Index ASETD (202	1-1074)	107 015	0.1776	28.16%	1385 _
Total Return Index ASETR (202	,				1385 -
Total Return Index ASETR (202	1=1074) 1461.2	1463.7	0.17%	36.24%	1385 -
	1461.2	1463.7	0.17%		
	1461.2	1463.7	0.17%	36.24%	
	1461.2 D BY MARKET CAPIT	1463.7 ALIZATION (1991=	0.17%	36.24%	1375 -
STOCK PRICE INDEX WEIGHTE	1461.2 D BY MARKET CAPIT THURSDAY	1463.7 ALIZATION (1991= THURSDAY 21/08/2022 4934.0	0.17% 1000) DAY BEFORE 0.11%	36.24% NGE YTD 23.19%	1375 - 1365 - 1355 -
STOCK PRICE INDEX WEIGHTE GENERAL BANKS	1461.2 D BY MARKET CAPIT THURSDAY 18/08/2022 4928.7 6665.7	1463.7 ALIZATION (1991= THURSDAY 21/08/2022 4934.0 6674.3	0.17% 1000) DAY BEFORE 0.11% 0.13%	36.24% NGE YTD 23.19% 1.64%	1375 -
STOCK PRICE INDEX WEIGHTE GENERAL BANKS INSURANCE	1461.2 D BY MARKET CAPIT THURSDAY 18/08/2022 4928.7 6665.7 1288.7	1463.7 ALIZATION (1991= THURSDAY 21/08/2022 4934.0 6674.3 1287.3	0.17% 1000) DAY BEFORE 0.11% 0.13% -0.10%	36.24% NGE YTD 23.19% 1.64% -3.09%	1375 1365 1355 8
STOCK PRICE INDEX WEIGHTE GENERAL BANKS INSURANCE SERVICES	1461.2 D BY MARKET CAPIT THURSDAY 18/08/2022 4928.7 6665.7 1288.7 824.4	1463.7 ALIZATION (1991= THURSDAY 21/08/2022 4934.0 6674.3 1287.3 822.1	0.17% 1000) DAY BEFORE 0.11% 0.13% -0.10% -0.28%	36.24% NGE YTD 23.19% 1.64% -3.09% 5.07%	1375 - 1365 - 1355 - 8 GEN
STOCK PRICE INDEX WEIGHTE GENERAL BANKS INSURANCE SERVICES	1461.2 D BY MARKET CAPIT THURSDAY 18/08/2022 4928.7 6665.7 1288.7	1463.7 ALIZATION (1991= THURSDAY 21/08/2022 4934.0 6674.3 1287.3	0.17% 1000) DAY BEFORE 0.11% 0.13% -0.10%	36.24% NGE YTD 23.19% 1.64% -3.09%	1375 1365 1355 8
STOCK PRICE INDEX WEIGHTE GENERAL BANKS INSURANCE SERVICES INDUSTRY	1461.2 D BY MARKET CAPIT THURSDAY 18/08/2022 4928.7 6665.7 1288.7 824.4 7774.5	1463.7 ALIZATION (1991= THURSDAY 21/08/2022 4934.0 6674.3 1287.3 822.1 7789.7	0.17% 1000) % CHAN DAY BEFORE 0.11% 0.13% -0.10% -0.28% 0.19%	36.24% NGE YTD 23.19% 1.64% -3.09% 5.07%	1375 - 1365 - 1355 - 8 GEN
STOCK PRICE INDEX WEIGHTE GENERAL BANKS INSURANCE SERVICES	1461.2 D BY MARKET CAPIT THURSDAY 18/08/2022 4928.7 6665.7 1288.7 824.4 7774.5 WEIGHTED BY FREE	1463.7 ALIZATION (1991= THURSDAY 21/08/2022 4934.0 6674.3 1287.3 822.1 7789.7 FLOAT MARKET (2007)	0.17% 1000) X CHAN DAY BEFORE 0.11% 0.13% -0.10% -0.28% 0.19% AP. (2012=1000)	36.24% VGE YTD 23.19% 1.64% -3.09% 5.07% 65.72%	1375 - 1365 - 1355 - 8 GEN
STOCK PRICE INDEX WEIGHTE GENERAL BANKS INSURANCE SERVICES INDUSTRY	1461.2 D BY MARKET CAPIT THURSDAY 18/08/2022 4928.7 6665.7 1288.7 824.4 7774.5 WEIGHTED BY FREE THURSDAY	1463.7 ALIZATION (1991= THURSDAY 21/08/2022 4934.0 6674.3 1287.3 822.1 7789.7 FLOAT MARKET (/ THURSDAY	0.17% 1000) % CHAN DAY BEFORE 0.11% 0.13% -0.10% -0.28% 0.19% AP. (2012=1000) % CHAN	36.24% YTD 23.19% 1.64% -3.09% 5.07% 65.72% NGE	1375 - 1365 - 1355 - 8 GEN
STOCK PRICE INDEX WEIGHTE GENERAL BANKS INSURANCE SERVICES INDUSTRY STOCK PRICE MARKET INDEX	1461.2 D BY MARKET CAPIT THURSDAY 18/08/2022 4928.7 6665.7 1288.7 824.4 7774.5 WEIGHTED BY FREE THURSDAY 18/08/2022	1463.7 ALIZATION (1991= THURSDAY 21/08/2022 4934.0 6674.3 1287.3 822.1 7789.7 FLOAT MARKET C/ THURSDAY 21/08/2022	0.17% 1000) % CHAN DAY BEFORE 0.11% 0.13% -0.10% -0.28% 0.19% AP. (2012=1000) % CHAN DAY BEFORE	36.24% VTD 23.19% 1.64% -3.09% 5.07% 65.72% NGE VTD	1375 - 1365 - 1355 - 8 GEN
STOCK PRICE INDEX WEIGHTE GENERAL BANKS INSURANCE SERVICES INDUSTRY STOCK PRICE MARKET INDEX	1461.2 D BY MARKET CAPIT THURSDAY 18/08/2022 4928.7 6665.7 1288.7 824.4 7774.5 WEIGHTED BY FREE THURSDAY 18/08/2022 1437.0	1463.7 ALIZATION (1991= THURSDAY 21/08/2022 4934.0 6674.3 1287.3 822.1 7789.7 FLOAT MARKET (/ THURSDAY 21/08/2022 1439.2	0.17% 1000) % CHAN DAY BEFORE 0.11% 0.13% -0.10% -0.28% 0.19% AP. (2012=1000) % CHAN DAY BEFORE 0.15%	36.24% YTD 23.19% 1.64% -3.09% 5.07% 65.72% NGE YTD 25.70%	1375 - 1365 - 1355 - 8 GEN
STOCK PRICE INDEX WEIGHTE GENERAL BANKS INSURANCE SERVICES INDUSTRY STOCK PRICE MARKET INDEX	1461.2 D BY MARKET CAPIT THURSDAY 18/08/2022 4928.7 6665.7 1288.7 824.4 7774.5 WEIGHTED BY FREE THURSDAY 18/08/2022	1463.7 ALIZATION (1991= THURSDAY 21/08/2022 4934.0 6674.3 1287.3 822.1 7789.7 FLOAT MARKET C/ THURSDAY 21/08/2022	0.17% 1000) % CHAN DAY BEFORE 0.11% 0.13% -0.10% -0.28% 0.19% AP. (2012=1000) % CHAN DAY BEFORE	36.24% VTD 23.19% 1.64% -3.09% 5.07% 65.72% NGE VTD	1375 - 1365 - 1355 - 8 GEN 4970 - 4920 -



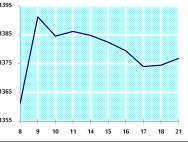
JE TRADED BY SECTOR SUNDAY 21/8/2022



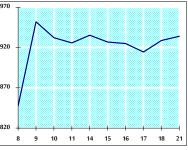
FLOAT PRICE INDEX FROM 8/8 TO 21/8/2022



EE FLOAT PRICE INDEX FROM 8/8 TO 21/8/2022



AL PRICE INDEX FROM 8/8 TO 21/8/2022



18,870,781,819 18,887,227,606 0.09% 21.89%
--