Daily Summary for Amman Stock Exchange

1- VALUE TRADED (JD)

- () /				
	2018	2019	NET	CHANGE
			CHANGE	(%)
Daily	4,203,620	3,918,379	-285,241	-6.79%
Cumulative(1/9-19/9)	61,336,948	109,696,971	48,360,023	78.84%
Cumulative(2/1-19/9)	1,139,561,843	1,035,491,346	-104,070,497	-9.13%

2- NO. OF SHARES TRADED

	2018	2019	NET	CHANGE
			CHANGE	(%)
Daily	4,218,882	3,061,872	-1,157,010	-27.42%
Cumulative(1/9-19/9)	59,964,007	88,982,570	29,018,563	48.39%
Cumulative(2/1-19/9)	810,800,829	866,846,570	56,045,741	6.91%

3- NO. OF TRANSACTIONS

3- NO. OF TRANSACTIONS					
	2018	2019	NET	CHANGE	
			CHANGE	(%)	
Daily	1,495	1,470	-25	-1.67%	
Cumulative(1/9-19/9)	28,892	33,016	4,124	14.27%	
Cumulative(2/1-19/9)	363,822	372,951	9,129	2.51%	

4- SOME FINANCIAL RATIOS FOR THE ASE (19/9/2019)

SECTOR	P/E	P/BV	DIVIDEND YIELD (%)	TURNOVER (%)
FINANCIAL	10.829	0.969	5.939	0.048
SERVICES	16.212	1.130	5.407	0.046
INDUSTRY	19.713	1.327	3.994	0.032
OVERALL	11.666	1.070	5.715	0.045

5- STOCK PRICE INDEX WEIGHTED BY FREE FLOAT MARKET CAPITALIZATION (1999=1000)

· · · · · · · · · · · · · · · · · · ·				
	WEDNESDAY	THURSDAY	% CHANGE	
	18/09/2019	19/09/2019	DAY BEFORE	YTD
GENERAL	1816.1	1817.1	0.05%	-4.80%
FINANCIAL	2455.9	2462.9	0.29%	-7.15%
SERVICES	1284.9	1292.6	0.60%	1.00%
INDUSTRY	1819.8	1815.3	-0.25%	-3.58%

6- STOCK PRICE INDEX WEIGHTED BY MARKET CAPITALIZATION (1991=1000)

			/	
	WEDNESDAY	THURSDAY	% CHANGE	
	18/09/2019	19/09/2019	DAY BEFORE	YTD
GENERAL	3501.6	3497.3	-0.12%	-7.89%
BANKS	7155.3	7141.6	-0.19%	-13.39%
INSURANCE	1319.7	1321.0	0.09%	-4.03%
SERVICES	743.8	744.0	0.03%	-6.63%
INDUSTRY	2505.0	2503.8	-0.05%	8.33%

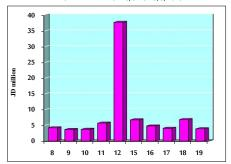
7- STOCK PRICE MARKET INDEX WEIGHTED BY FREE FLOAT MARKET CAP. (2012=1000)

	WEDNESDAY	THURSDAY	% CHANGE	
	18/09/2019	19/09/2019	DAY BEFORE	YTD
FIRST MARKET	955.7	956.1	0.05%	-5.45%
SECOND MARKET	842.8	843.2	0.04%	1.39%

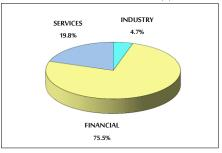
8- MARKET CAPITALIZATION (ID)

0	,			
ASE MARKET CAPITALIZATION	14,876,589,121	14,876,041,797	0.00%	-7.73%

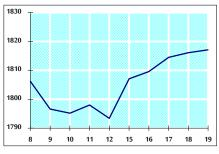
VALUE TRADED FROM 8/9 TO 19/9/2019



VALUE TRADED BY SECTOR THURSDAY 19/9/2019



GENERAL FREE FLOAT PRICE INDEX FROM 8/9 TO 19/9/2019



GENERAL PRICE INDEX FROM 8/9 TO 19/9/2019

